tredent





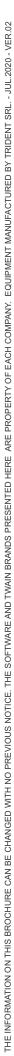
xrddental

(HD) High Definition Digital Images I View captures images both horizontally and vertically, even in the most critical

areas deep within the oral cavity, with a resolution of more than 20 visible line pairs per millimeter.

I-VIEW

CMOS Intraoral Sensor



I-VIEW

Water-resistant Two ergonomically sizes Replaceable cable

I-VIEW is the CMOS intraoral sensor designed to capture highly detailed digital images in less time and great accuracy



DIRECT USB CONNECTION

Connect directly to a PC. Connection compatible with a standard 2.0 USB port.



LARGE ACTIVE SURFACE

1000 x 1500 pixel (20 x 30 mm) **size 1** 1300 x 1700 pixel (26 x 34 mm) **size 2**



QUICK IMAGE CAPTURE High quality images with the optimization of the job time



STRONG & DURABLE

Kevlar reinforced cable Replaceble cable




SAVE MONEY

We offer an affordable solution for the Dental Practice with high quality results

THE BEST OF I-VIEW

Get instantaneously images whit less exposure to radiation. Increase technical and diagnostic capabilities. Organize and store thousands of images in your PC.





SOFTWARE DIRECT INTEGRATION

The I-View sensor natively works with DeepView, XrayVision and XV Lite and all the other brands under Apteryx including:

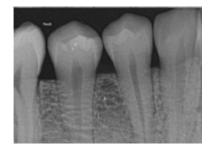
Belmont XV, Cliniview, Dentalind, Oriview, Dentimax advanced, XL Dent, Image XL, LynxVision Pro, MaxiViewer, Benco OneView, Prof. Suni, QSI Image, Sigma Image XRV.



TWAIN COMPATIBLE

Works in all leading imaging software available in the market: Dexis V10 and newer, TigerView, eaglesoft Advanced Imaging, Dentrix Ascend, Curve Dental, Mediadent, Patient Gallery, Dovetail, cloud9software, TDO, Cleardent and more.

Note: The Software and Twain Driver are not included with the product. We recommend Apteryx brand.









xrddental Dental Equipment - WWW.xrddental.com

XRD Dental Equipment - Orlando FL 32836 + 1 (407) 319-1348 - info@xrddental.com